

OPERATION & SERVICE MANUAL

Model: 01-1124-0000 BAC 1-11 Custom Towbar

08/1998 - Rev. 02

For Spare Parts, Operations & Service Manuals or Service Needs Scan the QR code or visit Tronair.com/aftermarket



Web: www.tronair.com Email: sales@tronair.com REVISION 03 DATE 12/2022

TEXT AFFECTED Major revision



TABLE OF CONTENTS

			<u>PAGE</u>		
1.0	PROD	UCT INFORMATION	2		
	1.1	DESCRIPTION			
	1.2	MODEL & SERIAL NUMBER			
	1.3	MANUFACTURER	2		
	1.4	SPECIFICATIONS	2		
2.0	SAFE	2			
	2.1	USAGE AND SAFETY INFORMATION	2		
3.0	TRAINING				
	3.1	TRAINING REQUIREMENTS	2		
	3.2	TRAINING PROGRAM			
	3.3	OPERATOR TRAINING	2		
4.0	OPER	ATION	3		
	4.2	USAGE PROCEDURE	3		
	4.2.1	Aircraft Attachment			
	4.2.2	Tug Attachment	3		
	4.2.3	Couplers	3		
	4.2.5	Towing Operation	4		
5.0 PROVISION OF SPARES					
	5.1	SOURCE OF SPARE PARTS			
	5.2	RECOMMENDED SPARE PARTS LISTS	4		
6.0		RVICE SUPPORT			
7.0	GUAR	ANTEES/LIMITATION OF LIABILITY	5		





Tronair towbars/heads must only be used with matching Tronair heads/towbars, and Tronair shear pins.

This product can not be modified without the written approval of Tronair, Inc. Any modifications done without written approval voids all warranties and releases Tronair, Inc., it suppliers, distributors, employees, or financial institutions from any liability from consequences that may occur. Only Tronair OEM replacement parts shall be used.

1.0 PRODUCT INFORMATION

1.1 DESCRIPTION

The Tronair Model 01-1124-0000 Custom Towbar is for towing the BAC 1-11 aircraft.

1.2 MODEL & SERIAL NUMBER

Reference nameplate on unit

1.3 MANUFACTURER

TRONAIR, Inc. Telephone: (419) 866-6301 or 800-426-6301

1 Air Cargo Pkwy East Fax: (419) 867-0634 Swanton, Ohio 43558 USA E-mail: sales@tronair.com Website: www.tronair.com

1.4 SPECIFICATIONS

Aircraft Application	BAC 1-11 aircraft
Length	223 in (88 cm) from eyebolt centerline to aircraft attachment centerline
Width	23 in (9 cm)

Height.......9.5 in (3.7 cm) from ground to aircraft attachment centerline

Weight......228 lbs (103.4 kg)

Maximum Aircraft Gross Weight......85,000 lbs (38.5 metric tons)

2.0 SAFETY INFORMATION

2.1 USAGE AND SAFETY INFORMATION

To insure safe operations please read the following statements and understand their meaning. Also refer to your equipment manufacturer's manual for other important safety information. This manual contains safety precautions which are explained below. Please read carefully.



WARNING!

Warning is used to indicate the presence of a hazard that can cause **severe personal injury, death, and/or substantial property damage** if the Warning Notice is ignored.



CAUTION!

Caution is used to indicate the presence of a hazard, which will or can cause *minor personal injury or property damage* is the Caution Notice is ignored.

3.0 TRAINING

3.1 TRAINING REQUIREMENTS

The employer of the operator is responsible for providing a training program sufficient for the safe operation of the towbar.

3.2 TRAINING PROGRAM

The employer provided operator training program should cover safety procedures concerning use of the towbar in and around the aircraft at the servicing location.

3.3 OPERATOR TRAINING

The operator training should provide the required training for safe operation of the towbar.

NOTE: Maintenance and Trouble Shooting are to be performed by the skilled and trained technician.





- 4.0 OPERATION
- 4.2 USAGE PROCEDURE
- 4.2.1 Aircraft Attachment



CAUTION!

It is recommended that your towbar to attached to the aircraft first, and then connected to the tug to avoid possible aircraft damage.

Ensure the sliding pin is locked in place using the ball lok-T pin.

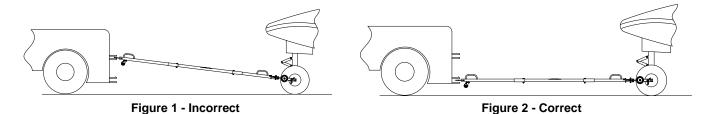
4.2.2 Tug Attachment



CAUTION!

Damage to the towbar or aircraft can result from an excessive towbar angle during towing operations. *Reference Figure 1*.

 Use a pintle height so that the towbar is as level as possible during towing. Also, the pintle hook height should prevent contact of the towbar with the ground during towing.



4.2.3 Couplers

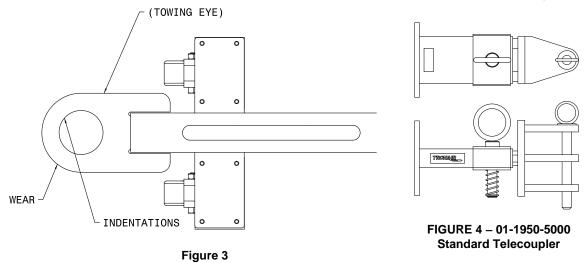


CAUTION!

Damage to the towbar or aircraft can result while towing with the following types of couplers:

- Lift Head
- Standard Duty Latch
- Vertical Side Swing Latch
- Swivel Hook

The couplers listed above are known to cause binding and failure in the towing eye. Indicators of binding are wear on outside diameter of the eyebolt and indentation on the inside diameter of the eye. *Reference Figure 3*.

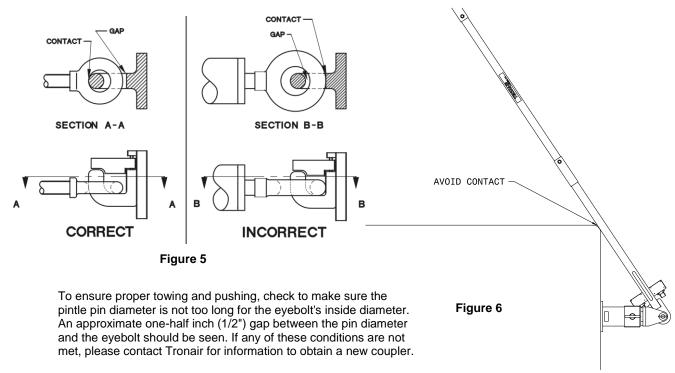


Tronair recommends a telecoupler pintle hook arrangement. This arrangement is known to eliminate binding. Tronair offers a Standard Telecoupler, Model Number 01-1950-5000, for use on tugs. *Reference Figure 4.*



4.2.3 Couplers (continued)

Damage to the towbar and/or aircraft can result by towing or pushing an aircraft with an incorrect size eyebolt or pintle pin. A correct size eyebolt will make contact with the pintle pin. A gap between the eyebolt outside diameter and the coupler face plate should be easily seen. An eyebolt which is too large will cause the eyebolt to make contact with the face plate of the coupler. When the eyebolt is too large for the coupler, a gap between the inside diameter of the eyebolt and the coupler face plate will be seen. *Reference Figure 5.*



4.2.5 Towing Operation

Damage to the towbar or aircraft can result from pushing an aircraft while maintaining too sharp of an angle between the tug and the aircraft. Contact between the towbar weldment and the tug must be avoided. It is recommended that the angle between the tug and towbar not exceed 90°. **Reference Figure 6.**

5.0 PROVISION OF SPARES

5.1 SOURCE OF SPARE PARTS

Spare parts may be obtained from the manufacturer:

TRONAIR, Inc. Telephone: (419) 866-6301 or 800-426-6301

1 Air Cargo Pkwy East Fax: (419) 867-0634
Swanton, Ohio 43558 USA E-mail: sales@tronair.com
Website: www.tronair.com

For Spare Parts, Operations & Service Manuals or Service Needs: Scan the QR code or visit Tronair.com/aftermarket

5.2 RECOMMENDED SPARE PARTS LISTS

Reference the following page(s) for Replacement Parts and Kits available.

Part Number	Description
K-1551	KIT, REPL. WHEEL BRACKET
K-1736	KIT, REPL. WHEEL (SINGLE)



Model: 01-1124-0000 BAC 1-11 Custom Towbar



6.0 IN SERVICE SUPPORT

Contact Tronair, Inc. for technical services and information, See Section 1.3 – Manufacturer.

7.0 GUARANTEES/LIMITATION OF LIABILITY

Tronair products are warranted to be free of manufacturing or material defects for a period of one year after shipment to the original customer. This is solely limited to the repair or replacement of defective components. This warranty does not cover the following items:

- a) Parts required for normal maintenance
- b) Parts covered by a component manufacturers warranty
- c) Replacement parts have a 90-day warranty from date of shipment

If you have a problem that may require service, contact Tronair immediately. Do not attempt to repair or disassemble a product without first contacting Tronair, any action may affect warranty coverage. When you contact Tronair be prepared to provide the following information:

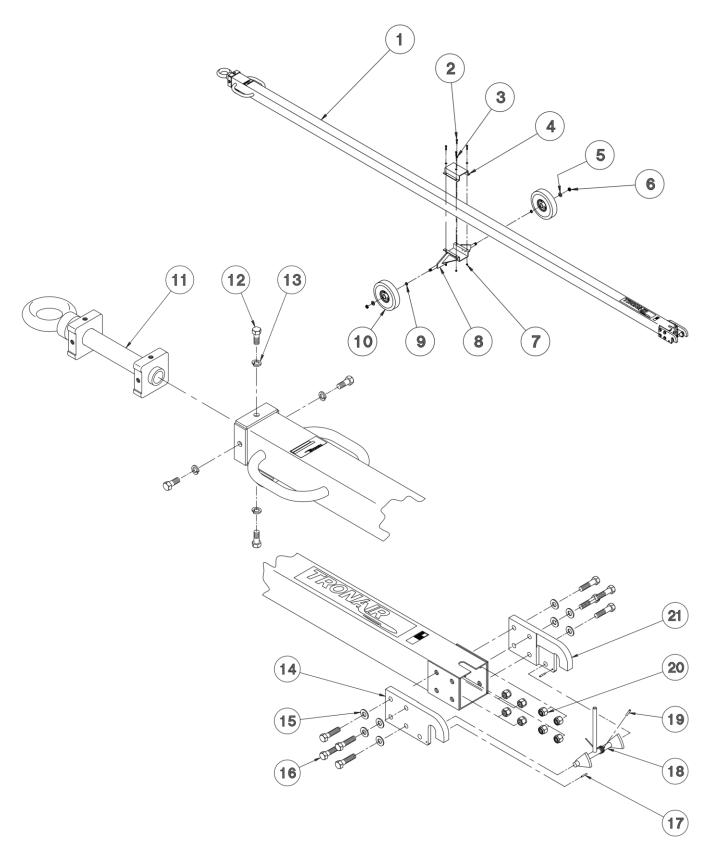
- a) Product Model Number
- b) Product Serial Number
- c) Description of the problem

If warranty coverage is approved, either replacement parts will be sent or the product will have to be returned to Tronair for repairs. If the product is to be returned, a Return Material Authorization (RMA) number will be issued for reference purposes on any shipping documents. Failure to obtain a RMA in advance of returning an item will result in a service fee. A decision on the extent of warranty coverage on returned products is reserved pending inspection at Tronair. Any shipments to Tronair must be shipped freight prepaid. Freight costs on shipments to customers will be paid by Tronair on any warranty claims only. Any unauthorized modification of the Tronair products or use of the Tronair products in violation of cautions and warnings in any manual (including updates) or safety bulletins published or delivered by Tronair will immediately void any warranty, express or implied.

The obligations of Tronair expressly stated herein are in lieu of all other warranties or conditions expressed or implied. Any unauthorized modification of the Tronair products or use of the Tronair products in violations of cautions and warnings in any manual (including updates) or safety bulletins published or delivered by Tronair will immediately void any warranty, express or implied and Tronair disclaims any and all liability for injury (WITHOUT LIMITATION and including DEATH), loss or damage arising from or relating to such misuse.



Parts List
When ordering replacement parts/kits, please specify model, serial number and color of your unit.





Parts List
When ordering replacement parts/kits, please specify model, serial number and color of your unit.

Item	Part Number	Description	Qty
1	Z-1706-01	Towbar Weldment Machining (Not Sold Separately)	
	K-1551	Kit, Wheel Bracket Replacement; consists of:	
2		Bolt, Hex Head, Grade 5, 5/16-24 x 1-1/2" long	4
3		Flatwasher, 5/16 Narrow	4
4		Bracket Tube	1
5		Flatwasher, 3/4 Narrow	2
6		Stopnut, Elastic, 5/16-24	4
8		Axle Mounting Bracket Weldment	1
9		Wheel Spacer	2
	K-1735	Kit, Shock Bolt Replacement; consists of:	
12		Bolt, Hex Head, Grade 5, 1/2-20 x 1-1/4" long	4
13		Lockwasher, 1/2 Regular	4
	K-1736	Kit, Wheel Replacement; consists of:	
5		Flatwasher, 3/4 Narrow	1
6		Jamnut, Elastic, 3/4-16	1
10		Pneumatic Tired Wheel	1
	K-1738	Kit, Adaptor Set Replacement; consists of:	
14		Axle Adaptor (Right)	1
15		Flatwasher, 1/2 Narrow	16
16		Bolt, Hex Head, Grade 5, 1/2-20 x 2" long	8
17		Roll Pin, 1/8" diameter x 3/4" long	2
20		Stopnut, Elastic, 1/2-20	8
21		Axle Adaptor (Left)	1
	K-1739	Kit, Axle Locking Mechanism Replacement; consists of:	
18		Locking Cam Weldment	1
19		Roll Pin, 5/32" diameter x 3/4" long	1
	K-2962	Kit, Eyebolt Replacement; consists of:	
11		Eyebolt Weldment	1
12		Bolt, Hex Head, Grade 5, 1/2-20 x 1-1/4" long	4