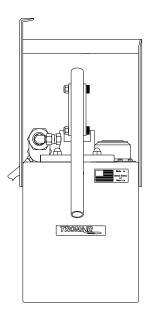


OPERATION & SERVICE MANUAL



Model: 06-5022-6X00 Fluid Servicing Unit



04/2005 - Rev. 15

REVISION Rev. 13	DATE 01/2004	TEXT AFFECTED Cover Changed to read "06-5022-6X00 Fluid Servicing Unit" Description: Changed Reservoir to "Fluid"
		Specifications: Changed fluid type in 6800, Added Capacity Line, Modified Dimensions Preparations for Use - Added 6800 model to cautionary note Parts List: Added MIL-PRF-87257 to list
		Parts List: Modifications to fluid type
Rev. 14	04/2004	Added Recommend Spare Parts List
Rev 15	04/2005	Modified Parts List



TABLE OF CONTENTS

	· · · · · · · · · · · · · · · · · · ·	PAGE
1.0	GENERAL DESCRIPTION	1
2.0	SPECIFICATIONS	1
3.0	FEATURES	
4.0	PREPARATION FOR USE	
5.0	OPERATION	1
6.0	MAINTENANCE	1
	6.1 FILTER	1
7.0	PARTS LIST	1
8.0	GUARANTEES/LIMITATION OF LIABILITY	2



Model: 06-5022 Series Fluid Servicing Unit

This product can not be modified without the written approval of Tronair, Inc. Any modifications done without written approval voids all warranties and releases Tronair, Inc., its suppliers, distributors, employees, or financial institutions from any liability from consequences that may occur. Only Tronair OEM replacement parts shall be used.

1.0 GENERAL DESCRIPTION

The Fluid Reservoir Service Unit is a compact unit primarily designed to provide a source of clean fluid for filling reservoirs. It is not intended for performing any pressure testing tasks.

2.0 SPECIFICATIONS

Model Number: Fluid:

06-5022-6500 MIL-PRF-5606/MIL-PRF-83282 (Mineral Base)

06-5022-6600 Phosphate Ester, Type IV 06-5022-6600-A2 Phosphate Ester, Type IV 06-5022-6800 MIL-L-23699 / MIL-PRF-87257

Capacity: 2 gal (7.6 lt) **Maximum Pressure:** 200 psi (13.8 bar)

Filter: 2 micron

Dimensions: 8.25 in (21 cm) Wide

8.25 in (21 cm) Long 20.25 in (51.4 cm) High

Weight: 18 lbs (8.16 kg)

Pump Displacement: 4.4 cubic inch/stroke (72.11 cc/stroke)

3.0 FEATURES

- 15 foot (4.6 m) hose
- Large filtered fill port
- Inline filter after pump

4.0 PREPARATION FOR USE

The unit is shipped fully assembled, and only the following steps are required to make it operational:

NOTE: On 06-5022-6500 & 6800 units only, apply appropriate fluid label to top of reservoir near fill opening.



CAUTION!

Only use the type of fluid for which the unit is designed. Using other fluids will cause contamination and seal deterioration.

- 1. Remove the fill cap and fill reservoir.
- 2. Operate hand pump several times to fill line and purge air. Install coupling at hose end if applicable.

5.0 OPERATION

To Use the Unit:

- 1. Securely attach hose to aircraft.
- 2. Operate pump handle at a slow to moderate pace with even pressure.

NOTES: 1. It is not necessary to operate pump rapidly. The pump moves a large volume of oil per stroke and will fill a reservoir much faster than standard pumps.

2. A slow movement of the pump handle with a steady pressure works best.

When Service Has Been Completed:

- 1. Disconnect hose from aircraft.
- 2. Replace protective cap on hose end to prevent dirt ingestion.

6.0 MAINTENANCE

6.1 FILTER

The filter is of a non-bypass design. This means that, if the filter becomes clogged, no fluid will pass to the aircraft *and* a high handle force will result. If this happens, replace filter element. **DO NOT FORCE** the pump handle as damage to unit components could result.

Element replacement schedule should be based on usage and actual fluid samples. For units with low usage, element should be changed at least once annually.

7.0 PARTS LIST

Reference following pages for ordering information of Replacement Parts and Kits.

04/2005 | Rev. 15 Page | 1

Model: 06-5022 Series Fluid Servicing Unit



8.0 GUARANTEES/LIMITATION OF LIABILITY

Tronair products are warranted to be free of manufacturing or material defects for a period of one year after shipment to the original customer. This is solely limited to the repair or replacement of defective components. This warranty does not cover the following items:

- a) Parts required for normal maintenance
- b) Parts covered by a component manufacturers warranty
- c) Replacement parts have a 90-day warranty from date of shipment

If you have a problem that may require service, contact Tronair immediately. Do not attempt to repair or disassemble a product without first contacting Tronair, any action may affect warranty coverage. When you contact Tronair be prepared to provide the following information:

- a) Product Model Number
- b) Product Serial Number
- c) Description of the problem

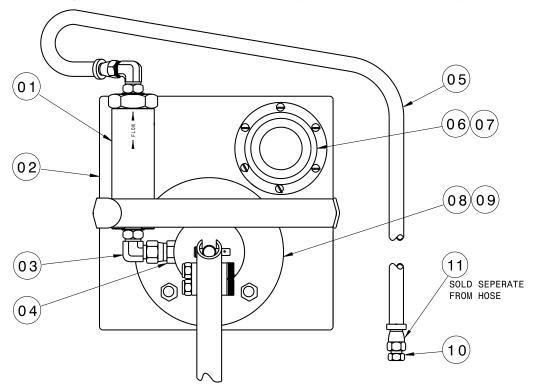
If warranty coverage is approved, either replacement parts will be sent or the product will have to be returned to Tronair for repairs. If the product is to be returned, a Return Material Authorization (RMA) number will be issued for reference purposes on any shipping documents. Failure to obtain a RMA in advance of returning an item will result in a service fee. A decision on the extent of warranty coverage on returned products is reserved pending inspection at Tronair. Any shipments to Tronair must be shipped freight prepaid. Freight costs on shipments to customers will be paid by Tronair on any warranty claims only. Any unauthorized modification of the Tronair products or use of the Tronair products in violation of cautions and warnings in any manual (including updates) or safety bulletins published or delivered by Tronair will immediately void any warranty, express or implied.

The obligations of Tronair expressly stated herein are in lieu of all other warranties or conditions expressed or implied. Any unauthorized modification of the Tronair products or use of the Tronair products in violations of cautions and warnings in any manual (including updates) or safety bulletins published or delivered by Tronair will immediately void any warranty, express or implied and Tronair disclaims any and all liability for injury (WITHOUT LIMITATION and including DEATH), loss or damage arising from or relating to such misuse.

04/2005 | Rev. 15 Page | 2



Parts List
When ordering Replacement Parts/Kits, please specify Model & Serial Number of your product.



Item	Fluid	Part Number	Description	Qty
	MIL-PRF-5606/MIL-PRF-83282	K-3659	Kit, Filter Element	1
1	Phosphate Ester	K-3658	Kit, Filter Element	1
	MIL-PRF-23699/MIL-PRF-87257	K-3659	Kit, Filter Element	1
2	N/A	Z-5587	Reservoir	1
	MIL-PRF-5606/MIL-PRF-83282	N-2001-08-S-B	Elbow, Straight Thread	2
3	Phosphate Ester	N-2001-08-S-E	Elbow, Straight Thread	2
	MIL-PRF-23699/MIL-PRF-87257	N-2001-08-S-V	Elbow, Straight Thread	2
	MIL-PRF-5606/MIL-PRF-83282	N-2036-03-S-B	Swivel, 37° JIC	1
	Phosphate Ester	N-2036-03-S-E	Swivel, 37° JIC	1
	MIL-PRF-23699/MIL-PRF-87257	N-2036-03- S-V	Swivel, 37° JIC	1
	MIL-PRF-5606/MIL-PRF-83282	TF-1047-04*180	Hose, Push-on	1
5	Phosphate Ester	TF-1134-01*180	Assembly, Hose	1
	MIL-PRF-23699/MIL-PRF-87257	TF-1105-06*180	Hose, Push-on	1
6	N/A	HC-1030	Filter, Breather	1
7	N/A	G-1179-103506	Screw, #10 Pan Head	6
	MIL-PRF-5606/MIL-PRF-83282	HC-2156	Pump, Hand	1
♦ 8	Phosphate Ester	HC-2157	Pump, Hand	1
	MIL-PRF-23699/MIL-PRF-87257	HC-2171	Pump, Hand	1
	MIL-PRF -5606/MIL-PRF-83282	HC-2000-334	O-ring, Series 2	1
9	Phosphate Ester	HC-2006-334	O-ring, Series 2	1
	MIL-PRF-23699/MIL-PRF-87257	HC-2007-334	O-ring, Series 2	1
10	N/A	N-2014-05-S	Plug, 37° JIC #6	1
11	N/A	N-2026-03-B	Swivel, Hose	2

[♦] Reference Pages 5& 6 for Item 8 (Hand Pump) View and Replacement Parts.

04/2005 | Rev. 15

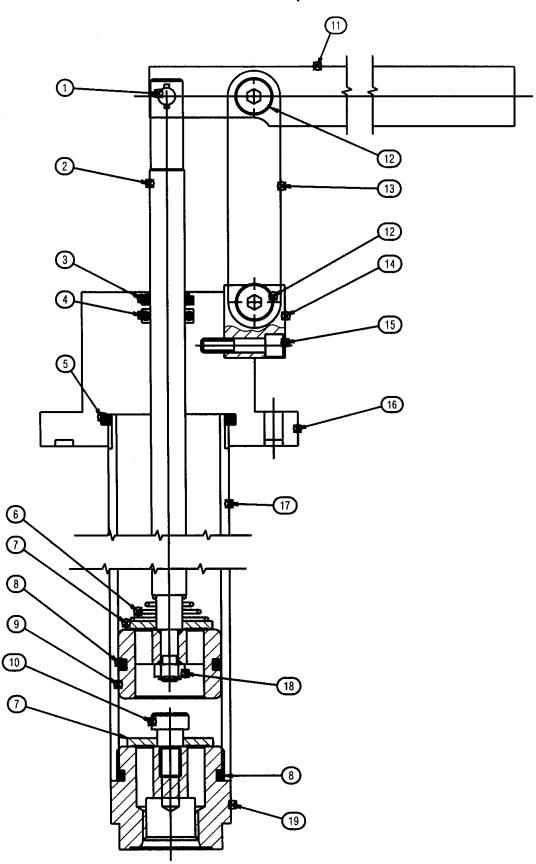


This page left blank intentionally.

04/2005 | Rev. 15



Parts List - Hand Pump Illustration







Parts List
When ordering Replacement Parts/Kits, please specify Model & Serial Number of your product.

Item	Part Number	Description	Qty
2	CXD-020004-004	Piston Rod	1
6	CENT-TA-2098	Spring	1
7	CXD-020004-006	Flapper	2
9	CXD-020004-005	Piston	1
13	512-000	Strap	2
14	CXD-020004-009	Mounting Block	1
15	09-ADDF-0J-32 x 14	Socket Head Cap Screw	1
16	CXD-020004-002	Cap & Mounting Flange	1
17	CXD-020004-003	Tube	1
18	08-ADFH-04-28	Prevailing Locknut	1
19	CXD-020004-001	End Cap, Blind End	1
	HK-3717	Kit, Handle Replacement; consists of:	1
1		Pin Linkage Assembly	1
11		Pump Handle	1
12		Pin Linkage Assembly	2
HC-21	156 (MIL-PRF-5606/MIL-PRF-8	33282)	
	HK-3682	Kit, Pump Seal Replacement; consists of:	1
3		Wiper, Urethane	1
4		O-ring, BUNA	1
5		O-ring, BUNA	
8		O-ring	2
HC-21	I57 (Phosphate Ester, Type I\	/ Fluid)	
	HK-3683	Kit, Pump Seal Replacement; consists of:	1
3		Wiper, EPR	1
4		O-ring, EPR	1
5		O-ring, EPR	1
8		O-ring, EPR	2
HC-21	171 (MIL-PRF-23699, MIL-PRF	-87257)	
	HK-3715	Kit, Pump Seal Replacement; consists of:	1
3		Wiper, Viton	1
4		O-ring, Viton	1
5		O-ring, Viton	1
8		O-ring, Viton	2

04/2005 | Rev. 15 Page | 6



Recommended Spare Parts List
When ordering Spare Parts/Kits, please specify Model & Serial Number of your product.

Part Number	Description	Qty	
	06-5022-6500 (Mineral Base)		
K-3659	Kit, Filter Element	1	
TF-1047-04*180	Hose, Push-On	1	
HK-3717	Kit, Handle Replacement	1	
	06-5022-6600 (Phosphate Ester)		
K-3658	Kit, Filter Element	1	
TF-1134-01*180	Hose, Push-On	1	
HK-3717	Kit, Handle Replacement		
	06-5022-6800 (Engine Oils)		
K-3659	Kit, Filter Element	1	
TF-1105-06*180	Hose, Push-On	1	
HK-3717	Kit, Handle Replacement		

^{**}Tested life cycle of Handle Assembly is 40,000 cycles.

04/2005 | Rev. 15 Page | 7



06-5022-6600-A2

Parts List – Quick Disconnect Kit
When ordering Replacement Parts/Kits, please specify Model & Serial Number of your product.

Part Number	Description	
N-2617-01	Coupling, Quick Disconnect *	1
N-2673-01	Plug, Dust *	1
N-2052-06	Expander, 4-6 Tube	1

04/2005 | Rev. 15 Page | 8



APPENDIX I

Declaration of Conformity



DECLARATION of CONFORMITY

The design, development and manufacture is in accordance with European Community guidelines

Fluid Servicing Unit 06-5022-6500 06-5022-6600 06-5022-6600-A2 06-5022-6800

Relevant provisions complied with by the machinery: 2006/42/EC

Identification of person empowered to sign on behalf of the Manufacturer:

Quality Assurance Representative

Phone: (419) 866-6301 | 800-426-6301

Web: www.tronair.com

Email: sales@tronair.com