

# **OPERATION & SERVICE MANUAL**

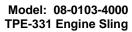
Model: 08-0103-4000 TPE-331 Engine Sling

05/2023 - Rev. 02

For Spare Parts, Operations & Service Manuals or Service Needs Scan the QR code or visit Tronair.com/aftermarket



Web: www.tronair.com Email: sales@tronair.com REVISION DATE TEXT AFFECTED
01 07/2008 Original Release
02 05/2023 Modified Parts List





# **TABLE OF CONTENTS**

		<u>PA</u>	\GE
1.0	PROD	UCT INFORMATION	
	1.1	DESCRIPTION	1
	1.2	MODEL & SERIAL NUMBER	
	1.3	MANUFACTURER	1
	1.4	SPECIFICATIONS	1
2.0	SAFET	TY INFORMATION	1
	2.1	USAGE AND SAFETY INFORMATION	1
3.0	TRAIN	IING	1
	3.1	TRAINING REQUIREMENTS	
	3.2	TRAINING PROGRAM	1
	3.3	OPERATOR TRAINING	1
4.0	INSPE	CTION	2
	4.1	LOAD TEST	2
	4.2	TEST PROCEDURE	2
5.0	PROVI	ISION OF SPARES	
	5.1	SPARE PARTS	
	5.2	PARTS LISTS & ILLUSTRATIONS	3
6.0	IN-SEF	RVICE SUPPORT	3
7.0	GUAR	ANTEES/LIMITATION OF LIABILITY	



Model: 08-0103-4000 TPE-331 Engine Sling

This product can not be modified without the written approval of Tronair, Inc. Any modifications done without written approval voids all warranties and releases Tronair, Inc., it suppliers, distributors, employees, or financial institutions from any liability from consequences that may occur. Only Tronair OEM replacement parts shall be used.

#### 1.0 PRODUCT INFORMATION

#### 1.1 DESCRIPTION

The 08-0103-4000 Engine Sling is designed for use on the Garrett TPE-331 engine. Always follow manufacturer's instructions for proper engine handling.

#### 1.2 MODEL & SERIAL NUMBER

Reference nameplate on unit

#### 1.3 MANUFACTURER

**TRONAIR**, Inc. Telephone: (419) 866-6301 or 800-426-6301

1 Air Cargo Pkwy East Fax: (419) 867-0634
Swanton, Ohio 43558 USA E-mail: sales@tronair.com
Website: www.tronair.com

#### 1.4 SPECIFICATIONS

 Sling Weight
 30 lbs (14 kg) approximate

 Capacity
 1,000 lbs (454 kg)

 Length
 30 in (76 cm)

 Width
 5 ¼ in (13 cm)

 Height
 27 in (69 cm)

 Finish
 Zinc Chromate with clear overcoat

#### 2.0 SAFETY INFORMATION

#### 2.1 USAGE AND SAFETY INFORMATION

Safety instructions specifically pertaining to this unit appear throughout this manual highlighted by the signal words **WARNING** and **CAUTION** which identify different levels of hazard.



#### **WARNINGS!**

Denote practices which if not carefully followed, could result in SERIOUS personal injury or death, and/or minor personal injury or damage to this equipment.

- . NEVER exceed rated load or lift a load not intended for this sling.
- NEVER use sling if any damage or excessive wear is found.
- NEVER lift suspended loads over personnel.
- . NEVER make any alterations or modifications to sling.
- ALWAYS stay clear of suspended loads.



#### **CAUTIONS!**

Ensure engine is balanced on sling. If engine is unbalanced, check that the orientation of sling is correct. In the event of an unbalanced condition, loss of control and/or damage may occur to the engine along with injury to operator.

- · NEVER use sling to lift personnel.
- NEVER leave suspended loads unattended.
- NEVER remove or obscure warning labels.
- DO NOT use sling until you have read and understood this manual.
- NEVER lift loads higher than necessary.

## 3.0 TRAINING

#### 3.1 TRAINING REQUIREMENTS

The employer of the operator is responsible for providing a training program sufficient for the safe operation of the unit.

#### 3.2 TRAINING PROGRAM

The employer provided operator training program should cover safety procedures concerning use of the unit in and around the intended aircraft at the intended aircraft servicing location.

#### 3.3 OPERATOR TRAINING

The operator training should provide the required training for safe operation of the unit.

NOTE: Maintenance and Trouble Shooting are to be performed by a skilled and trained technician.



Model: 08-0103-4000 TPE-331 Engine Sling

#### 4.0 INSPECTION

SERVICE	INTERVAL			
Normal	Yearly	Inspect equipment at site of use. Operation with various weights within the rated load limit, or uniform loads less than 65 percent of rated load.		
Heavy	Semi-Annual	Inspect equipment at site of use unless external conditions indicate that disassembly should be done to permit detailed inspection. Operation within the rated load limit that exceeds normal service.		
Severe	Quarterly	Inspect equipment at site of use unless external conditions indicate that disassembly should be done to permit detailed inspection. Operation at normal or heavy service under abnormal operating conditions.		
Special/	As recommended by a qualified person before the first such use and as directed by the qualified person for any			
Infrequent	subsequent uses			

This sling needs to be inspected per the following:

#### **Every Lift Inspection (performed visually by operator):**

- Missing parts (pins, fasteners, labels, etc).
- Operation of all ball-lok pins & shackles.
- Inspect sling components for any signs of material deformation, cracks, or excessive wear.

## Frequent & Periodic Inspections (performed by designated personnel):

- Visual (performed monthly): same as 1
- Every Lift Inspection Record (Semi-annually):
  - Loose bolts and fasteners
  - Cracked or excessively worn straps, bars & plates
  - Excessive wear at hoist points and load support clevis & pins.

#### 4.1 LOAD TEST

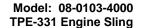
It is recommended to send Equipment to Manufacturer or Authorized Service Center for Recertification.

Rated load at engine sling lift hole: 1000 lbs.

The rated capacity shall not be more than 80 percent of the maximum load sustained during the test. Test loads shall not be more than 125 percent of the rated capacity unless otherwise recommended by the manufacturer. Test weights shall be accurate to within -5 percent, +0 percent of stipulated values.

#### 4.2 TEST PROCEDURE

- 1. Load test sling to 125% of rated load
- 2. Hold for one (1) minute.
- 3. Remove the sling from the test weight and inspect the entire sling for broken welds, elongated holes, or any other signs of failure.)





# 5.0 PROVISION OF SPARES

5.1 SOURCE OF SPARE PARTS

Spare parts may be obtained from the manufacturer:

**TRONAIR**, Inc. Telephone: (419) 866-6301 or 800-426-6301

1 Air Cargo Pkwy East Fax: (419) 867-0634 Swanton, Ohio 43558 USA E-mail: sales@tronair.com Website: www.tronair.com

For Spare Parts, Operations & Service Manuals or Service Needs:

Scan the QR code or visit Tronair.com/aftermarket

#### 5.2 RECOMMENDED SPARE PARTS LISTS

Reference the following page for Replacement Parts and Kits available.

#### 6.0 IN-SERVICE SUPPORT

Contact Tronair, Inc. for technical services and information. See Section 1.3 - Manufacturer.





Model: 08-0103-4000 TPE-331 Engine Sling

#### 7.0 GUARANTEES/LIMITATION OF LIABILITY

Tronair products are warranted to be free of manufacturing or material defects for a period of one year after shipment to the original customer. This is solely limited to the repair or replacement of defective components. This warranty does not cover the following items:

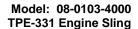
- a) Parts required for normal maintenance
- b) Parts covered by a component manufacturers warranty
- c) Replacement parts have a 90-day warranty from date of shipment

If you have a problem that may require service, contact Tronair immediately. Do not attempt to repair or disassemble a product without first contacting Tronair, any action may affect warranty coverage. When you contact Tronair be prepared to provide the following information:

- a) Product Model Number
- b) Product Serial Number
- c) Description of the problem

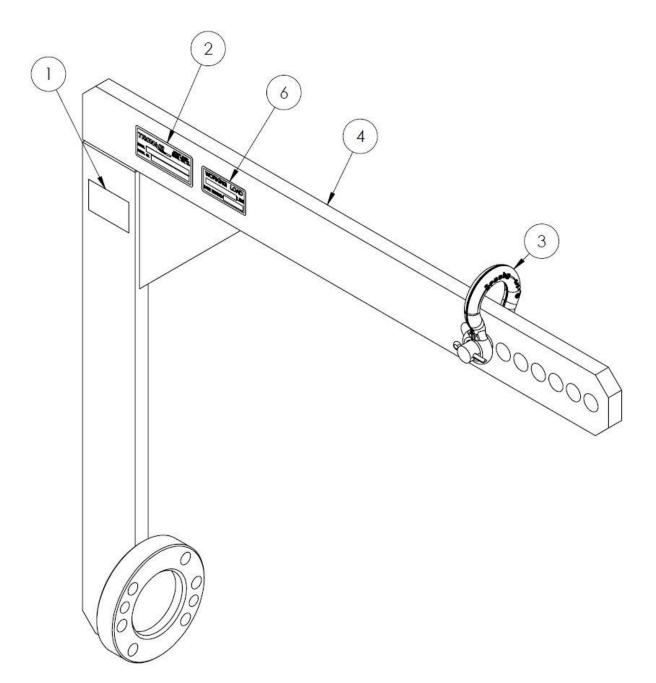
If warranty coverage is approved, either replacement parts will be sent or the product will have to be returned to Tronair for repairs. If the product is to be returned, a Return Material Authorization (RMA) number will be issued for reference purposes on any shipping documents. Failure to obtain a RMA in advance of returning an item will result in a service fee. A decision on the extent of warranty coverage on returned products is reserved pending inspection at Tronair. Any shipments to Tronair must be shipped freight prepaid. Freight costs on shipments to customers will be paid by Tronair on any warranty claims only. Any unauthorized modification of the Tronair products or use of the Tronair products in violation of cautions and warnings in any manual (including updates) or safety bulletins published or delivered by Tronair will immediately void any warranty, express or implied.

The obligations of Tronair expressly stated herein are in lieu of all other warranties or conditions expressed or implied. Any unauthorized modification of the Tronair products or use of the Tronair products in violations of cautions and warnings in any manual (including updates) or safety bulletins published or delivered by Tronair will immediately void any warranty, express or implied and Tronair disclaims any and all liability for injury (WITHOUT LIMITATION and including DEATH), loss or damage arising from or relating to such misuse.





Parts List
When ordering replacement parts/kits, please specify model, serial number and color of your unit.



Item	Part Number	Description	Qty
1	V-1001	LABEL, MADE IN USA	1
2	V-1003	LABEL, SERIAL NUMBER	1
3	450A7448	CLEVIS, WITH PIN	1
4	Z-0082	WELDMENT, ENGINE SLING	1
6	V-1725	LABEL, WORKING LOAD	1