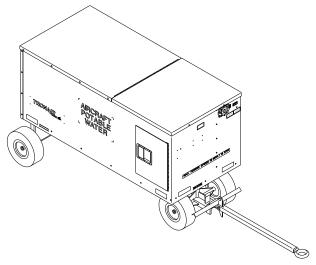


# **OPERATION & SERVICE MANUAL**



Model: 19-4311-0000 Electric 230V/50Hz Heated Potable Water Cart



03/2023 - Rev. 04

For Spare Parts, Operations & Service Manuals or Service Needs Scan the QR code or visit Tronair.com/aftermarket



REVISION	DATE	TEXT AFFECTED
OR	05/2006	Original Release
01	05/2007	Added CE marking
02	06/2009	Revised pump
03	08/2009	Revised Battery charger
04	03/2023	Major revision

**PAGE** 



# **TABLE OF CONTENTS**

1.0	PRODUCT INFORMATION	1
	1.1 DESCRIPTION	1
	1.2 MODEL & SERIAL NUMBER	1
	1.3 MANUFACTURER	
	1.4 SPECIFICATIONS	1
2.0	SAFETY	
	2.1 GENERAL SAFETY REQUIREMENTS	1
3.0	PREPARATION PRIOR TO FIRST USE	2
	3.1 ASSEMBLY	2
4.0	TRAINING	
	4.1 TRAINING REQUIREMENTS	2
	4.2 TRAINING PROGRAM	2
	4.3 OPERATOR TRAINING	2
5.0	OPERATION	
	5.1 TANK FILLING INSTRUCTIONS	
	5.2 AIRCRAFT FILLING INSTRUCTIONS	3
	5.3 CHARGING BATTERY INSTRUCTIONS	
6.0	STORAGE	
7.0	MAINTENANCE	
	7.1 TANK REMOVAL	
	7.2 INSPECTION COVER REMOVAL	
	7.3 INSPECTION COVER INSTALLATION	
	7.4 TANK INSTALLATION	
	7.5 FILTER	
8.0	PROVISION OF SPARES	
	8.1 SOURCE OF SPARE PARTS	
	8.2 RECOMMENDED SPARE PARTS LISTS	5
9.0	IN-SERVICE SUPPORT	
10.0	GUARANTEES/LIMITATION OF LIABILITY	
11.0	APPENDICES	6



This product can not be modified without the written approval of Tronair, Inc. Any modifications done without written approval voids all warranties and releases Tronair, Inc., its suppliers, distributors, employees, or financial institutions from any liability from consequences that may occur. Only Tronair OEM replacement parts shall be used.

#### 1.0 PRODUCT INFORMATION

#### 1.1 DESCRIPTION

The Tronair Model 19-4311-0000 Heated Potable Water Cart is a potable water servicing unit. Its primary purpose is to service potable water aircraft systems utilizing a built in heater during cold weather use.

The unit is built to the World Health Organization, National Sanitation Foundation, and the U.S. Food and Drug Administration specifications.

#### 1.2 MODEL & SERIAL NUMBER

Reference nameplate on unit

#### 1.3 MANUFACTURER

TRONAIR, Inc. Telephone: (419) 866-6301 or 800-426-6301

1 Air Cargo Pkwy East Fax: (419) 867-0634
Swanton, Ohio 43558 USA E-mail: sales@tronair.com
Website: www.tronair.com

#### 1.4 SPECIFICATIONS

Height......40 5/8 in (103.2 cm) Towbar down

Width ......40 in (101.6 cm)

Length ......111 7/16 in (283.1 cm) Towbar down

Weight .....500 lbs (226.8 kg) dry

1,300 lbs (589.7 kg) wet

Tires ......410/350 x 4, Pneumatic 12.6 inches diameter

Tank ......High density polyethylene tank with UV inhibitors; 100 U.S. gallons capacity

Pump......4.5 gpm, positive displacement electric pump, 40 psi max pressure

Fill Hose .......... 15 ft (4.6 m)

# 2.0 SAFETY

The operation, maintenance, and trouble shooting of the Potable Water Cart requires practices and procedures which ensure personal safety and the safety of others. Therefore, this equipment is to be operated and maintained only by qualified persons in accordance with this manual and all applicable codes.

Safety instructions specifically pertaining to this kit appear throughout this manual, highlighted by the signal words **WARNING** and **CAUTION** which identify different levels of hazard.



#### WARNING!

Denotes practices which if not carefully followed, could result in serious injury or death, and/or minor personal injury or damage to this equipment.

#### General:

Information presented in this manual and on various labels on this unit pertain to equipment specifications, installation, operation, maintenance and trouble shooting which should be read, understood, and followed for the safe use of this equipment.

# Training:

Read this entire manual prior to operation of the unit. All personnel using this Potable Water Cart should understand and follow this manual and receive training. We encourage our customers to call Tronair at (419) 866-6301 to discuss any operating or testing requirements.

# 2.1 GENERAL SAFETY REQUIREMENTS

Waterborne diseases that are still being transmitted in many parts of the world include cholera, the enteric fevers (salmonella), bacillary, and amoebic dysentery and other enteric infections.

For more information concerning potable water and tank cleansing instructions write to: "Guide to Hygiene And Sanitation in Aviation"

World Health Organization Distribution & Sales Service

1211 Geneva 27 Switzerland

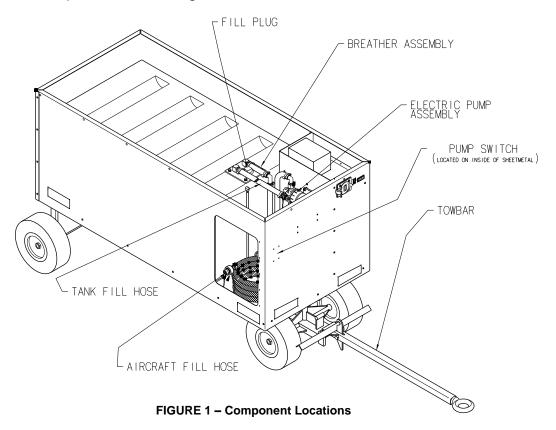


# 3.0 PREPARATION PRIOR TO FIRST USE

# 3.1 ASSEMBLY

This Potable Water Cart has been thoroughly inspected and tested prior to packaging and shipment. After opening the shipping container and removing the cart, inspect it thoroughly for shipping damage.

Install towbar in position as shown in Figure 1.



# 4.0 TRAINING

#### 4.1 TRAINING REQUIREMENTS

The employer of the operator is responsible for providing a training program sufficient for the safe operation of the unit.

# 4.2 TRAINING PROGRAM

The employer provided operator training program should cover safety procedures concerning use of the unit in and around the intended aircraft at the intended aircraft servicing location.

#### 4.3 OPERATOR TRAINING

The operator training should provide the required training for safe operation of the unit.

NOTE: Maintenance and Trouble Shooting are to be performed by a skilled and trained technician.



#### 5.0 OPERATION



### **WARNING!**

Before using this unit for the first time, thoroughly clean the unit in accordance with the World Health organizations applicable standard for a potable water transportation device.

#### 5.1 TANK FILLING INSTRUCTIONS



#### WARNING!

For aircraft potable water use only. DO NOT put anything in this unit other than potable water.

- 1. Attach approved water source to fill hose (located on top of tank), or open access cover on top of unit, remove fill plug from tank, fill with water from bottles.
- Monitor water level sight gauge on tank, inside hose compartment, fill to approximately one (1) inch from top of tank.
  - 3. When full, remove water source and place plug back in tank fill hose, or reinstall fill plug.

# 5.2 AIRCRAFT FILLING INSTRUCTIONS

- DC voltmeter should read 12 volts.
- Check tank water level.
- 3. Turn toggle switch (located inside hose compartment door) to "on" position.
- 4. Attach 15 foot service hose to aircraft.
- 5. Open ball valve and fill aircraft.
- 6. Reverse steps 1 5 after filling, for disconnecting.

#### 5.3 CHARGING BATTERY INSTRUCTIONS



#### **WARNING!**

Battery posts, terminals and related accessories contain lead and lead compounds; chemicals known to the State of California to cause cancer and reproductive harm.

# Wash hands after handling.

Attach battery charger cord to K-4346 adaptor and to 230V wall outlet with approved extension cord. This will automatically start the battery charging system. This should be done at regular intervals based on usage and/or battery condition.

The battery charging system should be operated until battery condition meter is registering above 12 volts DC.

# 6.0 STORAGE

- The tank must be drained before storage.
- Store the unit in a clean, dry place when not in use.
- Be sure that all hoses are capped and the unit is covered with a lint free covering.
- After storage, clean the tank as outlined in the maintenance section of this manual.



#### 7.0 MAINTENANCE

Keep unit free of dirt and other contaminates. Store the unit in a cool, dry, and well ventilated area to help reduce the growth of bacteria in the unit.

Cleaning: Clean the unit in accordance with the World Health Organizations Standard or applicable code.

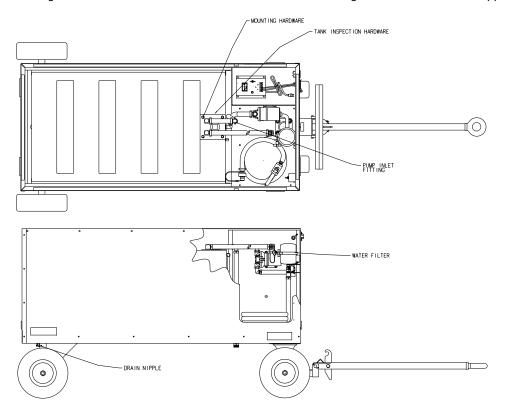


FIGURE 2 - Maintenance Reference

# 7.1 TANK REMOVAL

# (Reference Figure 2)

- 1. Drain tank by removing cap from drain nipple located on the bottom of the tank.
- 2. Remove entire lid assembly.
- 3. Disconnect return line and pump inlet hoses from the tank.
- 4. Remove return line and pump inlet fitting.
- 5. Remove tank from unit by lifting the tank straight up.

# 7.2 INSPECTION COVER REMOVAL

# (Reference Figure 2)

- 1. Remove entire lid assembly.
- 2. Remove access cover mounting hardware.
- 3. Lift off access cover.

# 7.3 INSPECTION COVER INSTALLATION

# (Reference Figure 2)

- 1. Clean inspection cover and tank mounting surfaces with a cleanser which is safe for potable water use.
- 2. Inspect inspection cover gasket for signs of wear, repair as necessary.
- 3. Install inspection cover on the tank, torque to 75 in-lbs.



# 7.4 TANK INSTALLATION

# (Reference Figure 2)

- 1. Inspect tank for signs of wear; repair or replace as necessary.
- 2. Clean outside of tank with a cleanser which is compatible with potable water use.
- 3. Place tank in frame.
- Use thread sealant on male threads of the return line and pump inlet fittings (Permatex Industrial No More Leaks #80724, or equivalent.)
- 5. Install fittings into tank.
- Connect return line hose to return line fitting. Connect pump inlet hose pump inlet fitting, tighten clamps.
- Install entire lid assembly.

# 7.5 FILTER

# NOTE: filters need to be replaced after 1,000 gallons of service.

- 1. Unscrew wing nut, remove vee-clamp and cover; unthread the expended cartridge.
- 2. Insert new cartridge; hand tighten only.
- 3. Replace cover and vee-clamp and hand tighten wing nut.
- 4. Run approximately one (1) gallon (4 liters) of water through unit to expel trapped air.

# 8.0 PROVISION OF SPARES

# 8.1 SOURCE OF SPARE PARTS

Spare parts may be obtained from the manufacturer:

**TRONAIR**, Inc. Telephone: (419) 866-6301 or 800-426-6301

1 Air Cargo Pkwy East Fax: (419) 867-0634 Swanton, Ohio 43558 USA E-mail: sales@tronair.com Website: www.tronair.com

For Spare Parts, Operations & Service Manuals or Service Needs: Scan the QR code or visit Tronair.com/aftermarket

#### 8.2 RECOMMENDED SPARE PARTS LISTS

Reference the following page(s) for Replacement Parts and Kits available.

Recommended Spares to be kept on hand: WC-1052......Filter Replacement – Filter Only EC-1656.......12 Volt Battery

# 9.0 IN-SERVICE SUPPORT

Contact Tronair, Inc. for technical services and information. See Section 1.3 - Manufacturer.





#### 10.0 GUARANTEES/LIMITATION OF LIABILITY

Tronair products are warranted to be free of manufacturing or material defects for a period of one year after shipment to the original customer. This is solely limited to the repair or replacement of defective components. This warranty does not cover the following items:

- a) Parts required for normal maintenance
- b) Parts covered by a component manufacturers warranty
- c) Replacement parts have a 90-day warranty from date of shipment

If you have a problem that may require service, contact Tronair immediately. Do not attempt to repair or disassemble a product without first contacting Tronair, any action may affect warranty coverage. When you contact Tronair be prepared to provide the following information:

- a) Product Model Number
- b) Product Serial Number
- c) Description of the problem

If warranty coverage is approved, either replacement parts will be sent or the product will have to be returned to Tronair for repairs. If the product is to be returned, a Return Material Authorization (RMA) number will be issued for reference purposes on any shipping documents. Failure to obtain a RMA in advance of returning an item will result in a service fee. A decision on the extent of warranty coverage on returned products is reserved pending inspection at Tronair. Any shipments to Tronair must be shipped freight prepaid. Freight costs on shipments to customers will be paid by Tronair on any warranty claims only. Any unauthorized modification of the Tronair products or use of the Tronair products in violation of cautions and warnings in any manual (including updates) or safety bulletins published or delivered by Tronair will immediately void any warranty, express or implied.

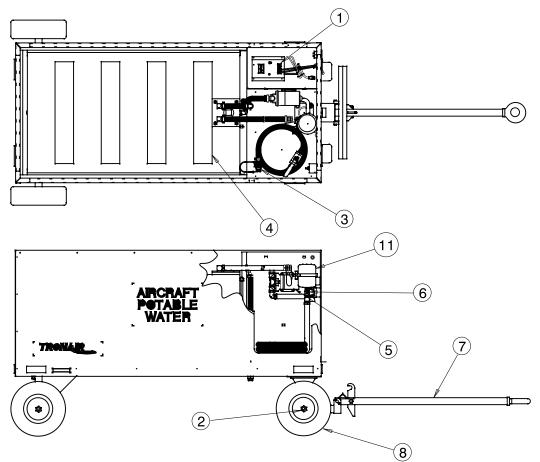
The obligations of Tronair expressly stated herein are in lieu of all other warranties or conditions expressed or implied. Any unauthorized modification of the Tronair products or use of the Tronair products in violations of cautions and warnings in any manual (including updates) or safety bulletins published or delivered by Tronair will immediately void any warranty, express or implied and Tronair disclaims any and all liability for injury (WITHOUT LIMITATION and including DEATH), loss or damage arising from or relating to such misuse.

# 11.0 APPENDICES

APPENDIX I Versa-Pure Microfiltration Systems for Aircraft Replacement Parts Lists APPENDIX II Safety Data Sheet Lead Acid Battery



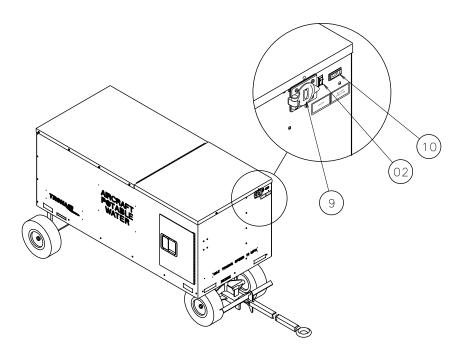
Parts List
When ordering replacement parts/kits, please specify model, serial number and color of your unit.



Item	Part Number	Description	Qty
1	EC-2215	CHARGER, BATTERY	1
4	Z-3198	ASSEMBLY, 100 GAL. POTABLE WATER TANK	1
5	Z-7120	PUMP	1
6	EC-2962	SWITCH, TOGGLE	1
6	EC-2963	SWITCH, LABEL GUARD	1
11	Z-6204	ASSEMBLY, FILTER	1
N/S	WC-1052	FILTER REPLACEMENT – FILTER ONLY	1
N/S	710540	FILTER HOUSING GASKET	REF
N/S	EC-1656	BATTERY, 12 VOLT	1
N/S	Z-3638	ASSEMBLY, HEATER	1
3	K-2411	KIT, WATER COUPLING POTABLE REPLACEMENT, consists of:	
	G-1351-04	RIVET, 1/8 OPEN END STEEL	1
	H-1424*12.0	ASSEMBLY, LANYARD	1
	H-1955	COUPLING, OPEN HOSE	1
	N-2440-03-A	PLUG, COUPLING	1
7	K-2085	KIT, TOWBAR REPLACEMENT; consists of:	
	G-1100-108522	BOLT, HEX HEAD, GRADE 5, ( ½-20 X 2 ¼" LONG	1
	J-1626	LEVER	1
	Z-2451-01	WELDMENT, TOWBAR	1
8	K-2084	KIT, WHEEL (SINGLE) REPLACEMENT; consists of:	
	G-1203-1115	JAMNUT, 3/4-16 ELASTIC	1
	U-1041	WHEEL, PNEUMATIC	1



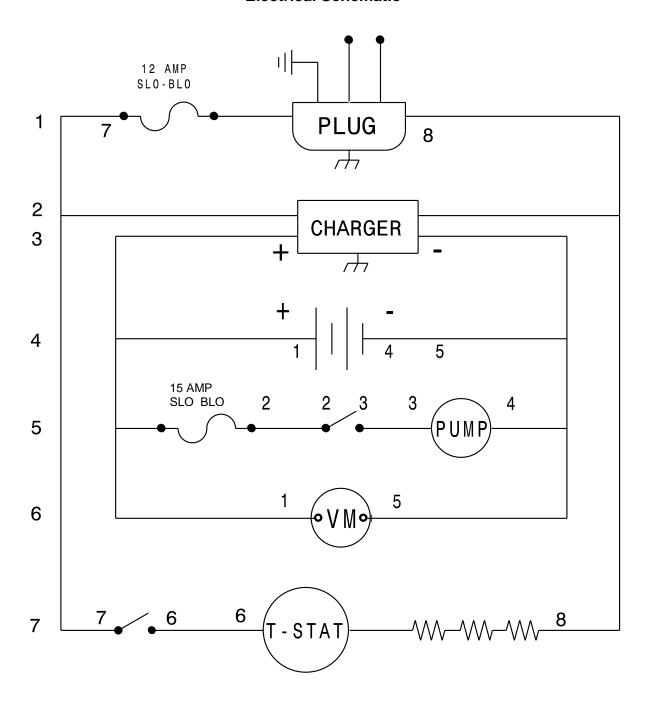
Parts List
When ordering replacement parts/kits, please specify model, serial number and color of your unit.



Item	Part Number	escription	
2	EC-1827	SWITCH, LIGHTED ROCKER	1
9	EC-1939	/ER, WEATHERPROOF 1	
10	EC-1360-02-ME	VOLTMETER, DC (0-15 VDC)	1

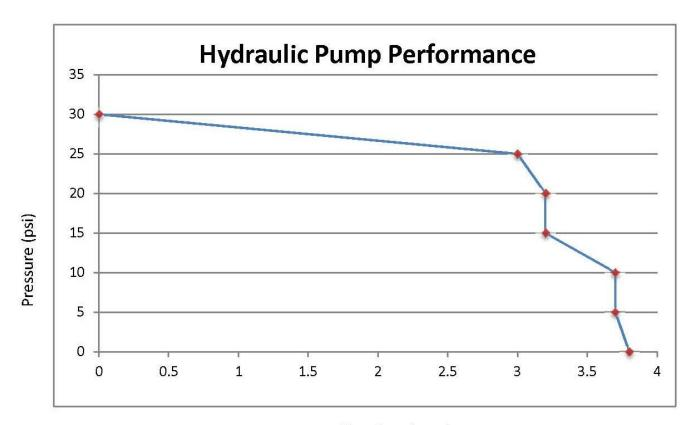


# **Electrical Schematic**





# **Hydraulic Pump Performance**



Flow Rate (gpm)




# **APPENDIX I**

Versa-Pure
Microfiltration Systems for Aircraft
Replacement Parts List



# VERSA-PURE

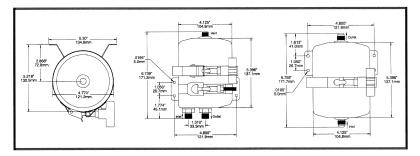
# AC-2 Drinking Water Microfiltration Systems For AIRCRAFT



AC-2 shown with MS 33514 E6 flareless tube connections and vent port and with SAE 37° JIC flare ports and nuts.

Specified into McDonnell Douglas, Deutsche Aerospace Airbus, Boeing, Gulfstream and other leading aircraft, General Ecology's compact, advanced design VERSA-PURE® microfiltration systems lead the industry. Configurations are available to meet virtually any installation requirement. We offer both **SAE 37° JIC Flare** and **MIL SPEC 33514 E6 flareless tube connections**. Inlet, outlet and vent/drain ports can be mounted in virtually any orientation and we offer two different types of mounting...or no brackets at all if you want to use your own custom mount. Additionally, our latest configuration offers a mounting bracket especially drilled for retrofit upgrades.

Many earlier aircraft galleys and lavatories included GAC (granular activated carbon) taste and odor filters that do not offer the effectiveness and versatility of General Ecology's VERSA-PURE systems, especially when furnished with our **RS-1SG bacteria removal cartridge**. With little or no modification to the aircraft piping and no drilling required for mounting, VERSA-PURE units can be retrofitted in minutes. Bracket hole patterns exactly match those of older systems and the same type of inlet and outlet ports can be specified. Please consult with our aircraft systems engineers for assistance.



To place an order or to receive more information call: **800-441-8166** EST. USA Fax: 610-363-0412 or Email: gecology@ix.netcom.com

#### **MATERIALS**

- Manifold Cover, Bowl, Vee-clamp and Mounting Bracket— Lifetime, heavy-gauge non-corrosive 300 series stainless steel with sanitary finish
- Wing Nut—High temperature thermoset with brass insert.
- Gaskets and Seals—FDA accepted elastomers.

# TO SERVICE UNIT (NO TOOLS REQUIRED)

- Unscrew wing nut, remove Vee-clamp and unthread the expended cartridge.
- Insert new cartridge—hand tighten only.
- Replace cover and Vee-clamp and handtighten wing nut.
- Run about one gallon (4 liters) of water through unit to expel trapped air.
- Maximum pressure 125 psi (8.75 kg/cm<sup>2</sup> 8.6 Bars).

# TWO CARTRIDGES TO CHOOSE FROM: AL-21SG CARTRIDGE


- No asbestos; safely removes or reduces chlorine and other foul tastes and odors including thousands of chlorinated and organic pollutants, amoebic cysts, algae and some colloids.
- Vibration resistant, heat resistant per U.S. CFR 121.2536.
- U.S. Public Health Service/F.D.A. accepted.
- Rated capacity: 3800 gal. (14,000 liters)

#### **RS-1SG CARTRIDGE**

 The same features as the AL-21SG plus 0.4 micron retention to remove enteric waterborne disease bacteria, Giardia, amoebic cysts, liver flukes, and Cryptosporidia; and to provide even more effective chemical, taste and odor reduction. Approximately 4000 liters nominal capacity at 25 psi inlet pressure.

For pressure, flow, and other characteristics of the AL-21SG and the RS-1SG see General Ecology specification sheets P/N 200600 and 200601.

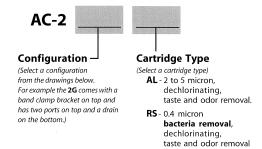




AC-2 pressure vessels can be provided with either MS flareless fittings or with SAE 37° flare fittings (Connecting fittings are not included with the MS Flareless units). Mounting is accomplished with an adjustable bracket secured by a band clamp or with a rigid welded bracket. The long life 2 to 5 micron AL-21-SG cartridge is standard but the 0.4 micron bacteria removing RS-1SG cartridge can also be ordered and used without modification or adapters.

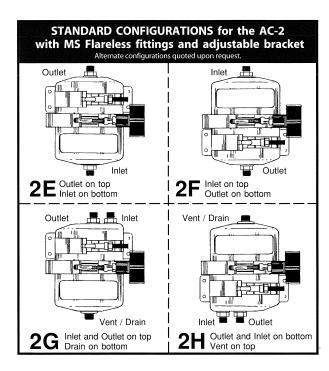
# **How To Order**

Call: 800-441-8166 EST. USA Fax: 610-363-0412 Email: gecology@ix.netcom.com To specify configuration order as follows:



# **Shipping Information**

Unit Weight (less cartridge)	1.9 lbs. (.9 kg)
Cartridge Weight	1.1 lbs. (.5 kg)
10 Microfiltration Units with Cartridg	ges
Master Case	34 lbs. (15 kg), 2.546 cu. ft.
25 Cartridges	
Master Case	30 lbs. (13.6 kg), 1.34 cu. ft.



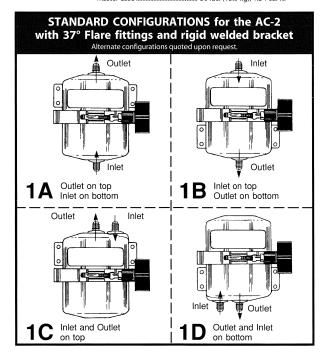


All health claims not in compliance with local or state laws are hereby withdrawn ©1998, General Ecology, Inc.

®, TM Trademarks of General Ecology, Inc.

IM Trademarks of General Ecology, Inc
 EPA Est. No 37403-PA01


200811-Rev.A







# "Superior<sup>TM</sup>" Series Microfiltration Cartridges for Aircraft "On Board" Drinking Water Systems





AL-15G REPLACEMENT CARTRIDGE (shown with brass threads)



GENERAL ECOLOGY Versa-Pure™ AC-2 **Drinking Water Microfiltration System for** Aircraft - Designed for utmost reliability, maximum capacity per unit space and lowest pressure drop. Polished stainless steel, available with mounting bracket for coffeemaker and direct galley installations. Both SAE 37° JIC flare, and Mil Spec 33514 E6 flareless fittings (shown above) are available.

General Ecology's microfiltration units and replacement cartridges employ ultrafine filtration to remove foul tastes and odors, organic pollutants, rust, dirt, some colloidal solids, amoebic and other cysts, algae and invisible particles down to the two to five micrometers range. General Ecology's microfiltered drinking water is fresh-tasting and delicious; ideal for beverage preparation. Formally accepted by the U.S. Public Health Service, Food and Drug Administration in November 1975, these products were rapidly established as industry leaders. Our "SUPERIOR" series cartridges feature the follow-

- · Higher reliability with more reserve capacity.
- Lower pressure drop--probably the lowest in the industry with only 0.2 psi at 1.2 gpm on the AL-15G cartridge.
- Greater chlorine and organic contaminant removal capacity with significantly more adsorption surface in each cartridge.
- Lower overall operating costs and economically priced.

# All of these outstanding advantages of our original airline cartridges have been retained:

- No carbon granule bleed-through experienced ordinarily with GAC cartridges.
- No asbestos, fiberglass nor vinyl ingredients.
- Monolithic, "Structured Matrix™" avoids channelling and loose granules. Clogged valves and fittings can cause expensive maintenance and even flight delays.
- Vibration resistant.
- Heat resistant, easily passing former F.D.A. heat soak standards for filters
- Many chemical pollutants in water combine with chlorine used to treat water, and form foul smelling, foul tasting, sometimes dangerous contaminant reaction products. General Ecology's Superior replacement cartridges remove significant quantities of these pollutants and reduce chlorine levels to fractional parts per million making the water fresh tasting and delicious. Just enough anti-microbial agent is left in the water to prevent recontamination of drinking water from internal bacteria growth common to ordinary charcoal filters. This is essential to continued problem-free operation. All components and ingredients have been F.D.A.-U.S.P.H.S. accepted.

#### IMPORTANT:

For the very best quality drinking water use General Ecology's RS-1SG "purification" cartridges in Versa Pure™ AC-2 pressure vessels. These remove everything the Superior Series removes, even more effectively AND protect against pathogenic cysts, bacteria and even specific viruses.



(610) 363-7900 fax (610) 363-0412 www.general-ecology.com e-mail: gecology@ix.netcom.com

# **GENERAL ECOLOGY AIRLINE REPLACEMENT CARTRIDGES** -Description, operating characteristics and specifications.

# TYPICAL PRESSURE DROP VS. FLOW For Various General Ecology Airline Cartridges

FLOW RATE-liters/m

PRESSURE

DROP

ACROSS CARTRIDGE

.75 1.0 1.25 FLOW RATE—GPM

.50

PRESSURE DROP ACROSS CARTRIDGE

.3.ピ

PRESSURE DROP HOUSING

ONLY

DROP HOUSING ONLY

1.50 1.75

1.50 1.75

PRESSURE DROP CARTRIDGE AND HOUSING



# AL-21SG - fits all General Ecology Versa-Pure® AC-2 Housings.\*

Pressure drop: 0.3 psi (.02 kg/cm<sup>2</sup>) Rated service flow: 1 gpm (4 liters/m) 3800 gal. (14,000 liters) Rated capacity: Max. continuous operating temperature: 170°F (77°C)

1 lb (.45 kg) Net weight: Part Number: 770006

\*Order RS-1SG (P/N 778000) for cysts and bacteria protection


in addition to taste and odor removal.



# AL-21OG-fits all Ogden AC-2 and **BT Housings**

Pressure drop: 0.3 psi. (0.2 kg/cm<sup>2</sup>) Rated service flow: 1 gpm (4 liters/m) Rated capacity: 3800 gal. (14,000 liters) Max. continuous operating temperature: 170°F (77°C) 1 lb (.45 kg.)

Net weight: 770005 Part Number:

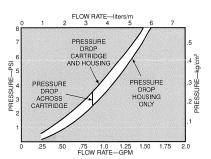


# AL-110G - fits all Ogden AC-1 and AT-1 Housings


0.7 psi (0.5 kg/cm²) Pressure drop: 0.5 gpm (2 liters/m) Rated service flow: 1600 gal. (6000 liters) Rated capacity: Max. continuous operating temperature: 170°F (77°C)

0.5 lb (.22 kg) Net weight:

Part Number: 770003



.75 1.0 1.25 FLOW RATE—GPM



# AL-15G\*-fits all S1B, S1D, S1E, S1H, XS1 and XS1B Housings

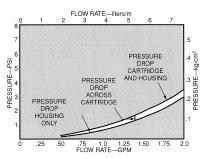
(shown with inert plastic threads)

\*Available with either inert plastic threads or with super durable brass threads.

Pressure drop: 0.2 psi (.02 kg/cm<sup>2</sup>) Rated service flow: 1.3 gpm (5 liters/m) Rated capacity: 5000 gal. (19,000 liters) Max. continuous operating temperature: 170°F (77°C)

1.3 lb. (.6 kg) Net weight:

Part Number:(inert plastic threads) 770020 Part Number:(brass threads)



General Ecology has been privileged over the past several years to supply potable water purification and treatment equipment to dozens of major airlines and other customers in over 50 countries, and offers a complete line of products for both on-board and on-site service. Please let us know your water problems. For immediate service our technical, sales and customer service groups can be reached worldwide via fax, phone, or e-mail. Most products can be shipped in 24 hours or less. See current price lists for standard packaging, prices and other ordering information. Cartridge samples available upon request.

Please inquire about our Trav-L®-Pure flight crew portable purifiers - certified to EPA "Purification" Standards.



General Ecology, Inc. 151 Sheree Blvd. Exton, PA 19341 (610) 363-7900 fax (610) 363-0412 Customer Service 1-800-441-8166

Printed and manufactured in U.S.A. ©1998 General Ecology, Inc. ®TM Reg. trademarks of General Ecology, Inc. All health claims not in accordance with local or state laws are hereby withdrawn. EPA Reg. No. 37403-PA-01

200600



# **APPENDIX II**

Safety Data Sheet Lead Acid Battery



# **Safety Data Sheet**

# 1. IDENTIFICATION

Product Name: Lead Acid Battery	Product Use: Vehicle Electrical System
Synonyms: SLI Battery	Manufacturer/Supplier: Johnson Controls Battery Group
	Address:
	P.O. Box 590
	Milwaukee, WI 53201 US
General Information Number: (800)-333-2222 ext. 3138	Emergency number: CHEMTREC: 800-424-9300
Contact Person: Industrial Hygiene & Safety Department	

NOTE: The Johnson Controls sealed cell/battery is considered an article as defined by 29 CFR 1910.1200 (OSHA Hazard Communication Standard). The information contained in this SDS is supplied at the customer's request for information only.

# 2. HAZARD(S) IDENTIFICATION

Health		Environmental	Physical
Acute Toxicity (Oral, dermal, inhalation)	Category 4	Aquatic Chronic 1 Aquatic Acute 1	Explosive Chemical, Division 1.3
Skin corrosion/irritation	Category 1A		
Eye Damage	Category 1		
Reproductive	Category 1A		
Carcinogenicity (lead)	Category 1B		
Carcinogenicity (acid mist)	Category 1A		
Specific target organ toxicity (repeated exposure)	Category 2		

# **Label Elements:**

Health	Environmental	Physical
	***	
Hazard Statements	Precautionary Statements	
DANGER!	Wash thoroughly after handling.	
Causes severe skin burns and eye damage. Causes	Do not eat, drink or smoke when using	this product.
serious eye damage.	Wear protective gloves/protective clot	hing, eye protection/face protection.
May damage fertility or the unborn child if	Avoid breathing dust/fume/gas/mist/v	apors/spray.
ingested or inhaled.	Use only outdoors or in a well-ventilated area.	
May cause cancer if ingested or inhaled.	Causes skin irritation, serious eye damage.	
Causes damage to central nervous system, blood   Contact with internal components may cause irritation or severe		cause irritation or severe burns. Avoid
and kidneys through prolonged or repeated	contact with internal acid.	
exposure.	Irritating to eyes, respiratory system, and skin.	

May form explosive air/gas mixture during	
charging.	
Extremely flammable gas (hydrogen).	
Explosive, fire, blast or projection hazard.	

# 3. COMPOSITION / INFORMATION ON INGREDIENTS

INGREDIENTS (Chemical/Common Names):	CAS No.:	% by Wt:
Lead	7439-92-1	34
Lead Oxide	1309-60-0	31
Sulfuric Acid	7664-93-9	34
Lead Sulfate	7446-14-2	<1

**Composition Comments** All concentrations are in percent by weight.

#### 4. FIRST AID MEASURES

Note: Under normal conditions of battery use, internal components will not present a health hazard. The following information is provided for battery electrolyte (acid) and lead for exposures that may occur during battery production or container breakage or under extreme heat conditions such as fire.

Inhalation Sulfuric Acid: Remove to fresh air immediately. If not breathing, give artificial respiration. If breathing is

difficult, give oxygen. Consult a physician.

Lead: Remove from exposure, gargle, wash nose and lips; consult physician.

Skin contact Sulfuric Acid: Flush with large amounts of water for at least 15 minutes; remove contaminated clothing

completely, including shoes. If symptoms persist, seek medical attention. Wash contaminated clothing

before reuse. Discard contaminated shoes. Lead: Wash immediately with soap and water.

Eye contact Sulfuric Acid and Lead: Flush immediately with large amounts of water for at least 15 minutes while lifting

lids; Seek immediate medical attention if eyes have been exposed directly to acid.

Ingestion Sulfuric Acid: Give large quantities of water; Do NOT induce vomiting or aspiration into the lungs may

occur and can cause permanent injury or death; consult physician.

Lead: Consult physician immediately.

### 5. FIRE FIGHTING MEASURES

Flash Point Not applicable unless individual components exposed.

Auto ignition No data available.

Temperature

**Procedures** 

**Flammable Limits** LEL = 4.1% (Hydrogen Gas in air); UEL = 74.2%

Extinguishing CO2; foam; dry chemical. Do not use carbon dioxide directly on cells. Avoid breathing vapors. Use

Media appropriate media for surrounding fire.

**Special Fire Fighting** Use positive pressure, self-contained breathing apparatus. Beware of acid splatter during water

application and wear acid-resistant clothing, gloves, face and eye protection. If batteries are on charge, shut off power to the charging equipment, but note that strings of series connected batteries may still

pose risk of electric shock even when charging equipment is shut down.

**Unusual Fire and** Highly flammable hydrogen gas is generated during charging and operation of batteries. If ignited by **Explosion Hazard** burning cigarette, naked flame or spark, may cause battery explosion with dispersion of casing fragments

and corrosive liquid electrolyte. Carefully follow manufacturer's instructions for installation and service. Keep away all sources of gas ignition and do not allow metallic articles to simultaneously contact the negative and positive terminals of a battery. Follow manufacturer's instructions for installation and

service.

#### 6: ACCIDENTAL RELEASE MEASURES

Protective Stop flow of material, contain/absorb small spills with dry sand, earth, and vermiculite. Do not use Measures to be combustible materials. If possible, carefully neutralize spilled electrolyte with soda ash, sodium

**Taken if Material is**Released or Spilled bicarbonate, lime, etc. Wear acid-resistant clothing, boots, gloves, and face shield. Do not allow discharge of un-neutralized acid to sewer. Acid must be managed in accordance with approved local, state, and

federal requirements. Consult state environmental agency and/or federal EPA.

Waste Disposal Dispose of as a hazardous waste. Dispose of in accordance with applicable local, state and federal

Method regulations.

#### 7. HANDLING AND STORAGE

**Handling** Unless involved in recycling operations, do not breach the casing or empty the contents of the battery.

Handle carefully and avoid tipping, which may allow electrolyte leakage. There may be increasing risk of electric shock from strings of connected batteries. Keep containers tightly closed when not in use. If battery case is broken, avoid contact with internal components. Keep vent caps on and cover terminals to prevent short circuits. Place cardboard between layers of stacked automotive batteries to avoid damage and short circuits. Keep away from combustible materials, organic chemicals, reducing substances,

metals, strong oxidizers and water. Use banding or stretch wrap to secure items for shipping.

Storage Store batteries under roof in cool, dry, well-ventilated areas separated from incompatible materials and

from activities that may create flames, spark, or heat. Store on smooth, impervious surfaces provided with measures for liquid containment in the event of electrolyte spills. Keep away from metallic objects that could bridge the terminals on a battery and create a dangerous short-circuit. Room ventilation is required for batteries utilized for standby power generation. Never recharge batteries in an unventilated, enclosed

space.

**Charging:** There is a possible risk of electric shock from charging equipment and from strings of series connected

batteries, whether or not being charged. Shut-off power to chargers whenever not in use and before detachment of any circuit connections. Batteries being charged will generate and release flammable hydrogen gas. Charging space should be ventilated. Keep battery vent caps in position. Prohibit smoking and avoid creation of flames and sparks nearby. Wear face and eye protection when near batteries being

charged.

Other Follow Manufacturers Recommendations regarding maximum recommended currents and operating

temperature range. Do not overcharge beyond the recommended upper charging voltage limit. Applying pressure or deforming the battery may lead to disassembly followed by eye, skin and throat irritation.

# 8. EXPOSURE CONTROLS / PERSONAL PROTECTION

#### Occupational exposure limits

US OSHA Specifically Regulated Substances (29 CFR 1910.1001 - 1050)

Ingredient	CAS Number Type		Value	
Lead	7439-92-1	TWA	0.05 mg/m <sup>3</sup>	
Lead Oxide	1309-60-0	TWA	0.05 mg/m <sup>3</sup>	
Lead Sulfate	7446-14-2	TWA	0.05 mg/m <sup>3</sup>	

#### US OSHA Table Z-1 Limits for Air Contaminants ( 29CFR 1910.1000)

Co Committation I I I I I Contaminanto ( Escrit Estate Con					
Ingredient	CAS Number Type		Value		
Sulfuric Acid	7664-93-9	PEL	1 mg/m³		

#### **US ACGIH Threshold Limit Values**

Ingredient	CAS Number	Type	Value	Form	
Lead	7439-92-1	TWA	0.05 mg/m <sup>3</sup>		
Lead Oxide	1309-60-0	TWA	0.05 mg/m <sup>3</sup>		
Lead Sulfate	7446-14-2	TWA	0.05 mg/m <sup>3</sup>		
Sulfuric Acid	7664-93-9	TWA	0.2 mg/m <sup>3</sup>	Thoracic Fractions	

#### **US NIOSH: Pocket Guide to Chemical Hazards**

Ingredient	CAS Number	Туре	Value
Lead	7439-92-1	TWA	0.05 mg/m <sup>3</sup>
Lead Oxide	1309-60-0	TWA	0.05 mg/m <sup>3</sup>
Sulfuric Acid	7664-93-9	TWA	1 mg/m³

#### International Exposure Limits (mg/m<sup>3</sup>)

*Chemical & Common Name	Quebec PEV	Ontario OEL	EU OEL
Lead and Lead Compounds (inorganic)	0.05	0.05	0.15 (a)
Electrolyte (H <sub>2</sub> SO <sub>4</sub> /H <sub>2</sub> O)	1	0.2	0.05 (b)

<sup>(</sup>a) As inhalable aerosol (b) Thoracic fraction

#### **Biological limit values**

#### **ACGIH Biological Exposure Indices**

Ingredient	Value	Determinant	Specimen	Sampling Time
Lead	300 μg/l	Lead	Blood	*
Lead Oxide	300 μg/l	Lead	Blood	*
Lead Sulfate	300 μg/l	Lead	Blood	*

<sup>\* -</sup> For Sampling details please see the source document.

#### **Engineering Controls (Ventilation):**

Store and handle in well-ventilated area. If mechanical ventilation is used, components must be acid-resistant. Handle batteries cautiously, do not tip to avoid spills. Make certain vent caps are on securely. If battery case is damaged, avoid bodily contact with internal components. Wear protective clothing, eye and face protection, when filling, charging, or handling batteries. Do not allow metallic materials to simultaneously contact both the positive and negative terminals of the batteries. Charge batteries in areas with adequate ventilation. General dilution ventilation is acceptable.

### Respiratory Protection (NIOSH/MSHA approved):

NONE REQUIRED FOR NORMAL HANDLING OF THE FINISHED PRODUCT.

When concentrations of sulfuric acid mist are known to exceed PEL, use NIOSH or MSHA-approved respiratory protection.

#### Skin Protection:

NONE REQUIRED FOR NORMAL HANDLING OF THE FINISHED PRODUCT.

If battery case is damaged, use rubber or plastic acid-resistant gloves with elbow-length gauntlet, acid-resistant apron, clothing and boots.

# Eye Protection:

NONE REQUIRED FOR NORMAL HANDLING OF THE FINISHED PRODUCT.

If necessary to handle damage product where exposure to the organic electrolyte is a possibility, chemical splash goggles and a face shield are recommended.

# Other Protection:

In areas where water and sulfuric acid solutions are handled in concentrations greater than 1%, emergency eyewash stations and showers should be provided, with unlimited water supply. Chemically impervious apron and face shield recommended when adding water or electrolyte to batteries. Wash Hands after handling.

# 9. PHYSICAL AND CHEMICAL PROPERTIES

Appearance and Odor Manufactured article; no apparent odor. Electrolyte is a clear liquid with a sharp, penetrating,

pungent odor.

Odor Threshold Not applicable. pH Not applicable

**Boiling Point** Not applicable unless individual components exposed.

Battery Electrolyte (Acid) - 230 - 233.6 °F (110 - 112 °C)

Lead - 3191 °F (1755 °C) Lead - 621.32 °F (327.4 °C)

**Melting Point** Specific Gravity 1.215 to 1.350

 $(H_2O = 1)$ Flash Point 498.2 °F (259.0 °C) Hydrogen

**Evaporation Rate** 

(Butyl Acetate = 1)

Battery Electrolyte (Acid) 11.7 Vapor Pressure

(mm Hg @ 20 ° C) Flammability

or explosive limits

Upper/lower flammability

Flammability Limit Lower- 4.1 % Hydrogen

Flammability Limit Upper - 74.2 %

Vapor Pressure Not applicable.

Vapor Density 3.4 (Air = 1) Battery Electrolyte (Acid) **Relative Density** 1.21 - 1.3 Battery Electrolyte (Acid) Solubility Lead and Lead dioxide are not soluble.

100 % Battery Electrolyte (Acid).

% Volatile by Weight Not applicable unless individual components exposed.

Partition coefficient Not applicable

(n-octanol/water)

**Auto-ignition temperature** 1076 °F (580 °C) Hydrogen.

Decomposition Not applicable temperature Viscosity Not applicable

#### 10. STABILITY AND REACTIVITY

Stability The sealed battery is considered stable.

**Conditions to Avoid** 

Incompatibility (materials

to avoid)

Sparks and other sources of ignition; high temperature; over charging.

Electrolyte: Contact with combustibles and organic materials may cause fire and explosion. Also reacts violently with strong reducing agents, metals, sulfur trioxide gas, strong oxidizers, and water. Contact with metals may produce toxic sulfur dioxide fumes and may release flammable hydrogen gas.

Lead compounds: Avoid contact with strong acids, bases, halides, halogenates, potassium nitrate,

permanganate, peroxides, nascent hydrogen, and reducing agents.

Arsenic compounds: strong oxidizers; bromine azide. NOTE: hydrogen gas can react with inorganic

arsenic to form the highly toxic gas - arsine

**Hazardous Decomposition** 

**Products** 

Electrolyte: Sulfur trioxide, carbon monoxide, sulfuric acid mist, sulfur dioxide, hydrogen sulfide.

Lead compounds: Temperatures above the melting point are likely to produce toxic metal fume, vapor, or dust; contact with strong acid or base or presence of nascent hydrogen may generate

highly toxic arsine gas.

**Hazardous Polymerization** Will not occur.

# 11. TOXICOLOGICAL INFORMATION

NOTE: Under normal conditions of use, this product does not present a health hazard. The following information is provided for organic electrolyte and lead exposure that may occur due to container breakage or under extreme conditions such as fire. Organic electrolyte - reacts with moisture/water to produce hydrofluoric acid in trace quantities. Hydrofluoric acid is extremely corrosive and toxic. In severe exposures it acts as a systemic poison and causes severe burns. The reaction may be delayed. Any contact with this material, even minor, requires immediate medical attention.

PS-HTR-ST-43-E\_Lead Acid Battery SDS US Version #: 05 Issue Date: 04/01/2015 Revision Date: 03/16/2017 **5** of **11** 

**ROUTES AND METHODS OF ENTRY** 

Inhalation EXPOSURE IS NOT EXPECTED FOR PRODUCT UNDER NORMAL CONDITIONS OF USE.

Sulfuric Acid: Breathing of sulfuric acid vapors or mists may cause severe respiratory irritation. Lead Compounds: Inhalation of lead dust or fumes may cause irritation of upper respiratory tract

and lungs.

Skin Contact EXPOSURE IS NOT EXPECTED FOR PRODUCT UNDER NORMAL CONDITIONS OF USE.

Sulfuric Acid: Severe irritation, burns and ulceration. Lead Compounds: Not absorbed through the skin.

Skin Absorption EXPOSURE IS NOT EXPECTED FOR PRODUCT UNDER NORMAL CONDITIONS OF USE.

In the event of overcharging or damage to the unit, exposure to organic electrolyte solution/mist is

possible. Extreme exposures to the organic electrolyte can be absorbed through the skin.

Eye Contact EXPOSURE IS NOT EXPECTED FOR PRODUCT UNDER NORMAL CONDITIONS OF USE.

Sulfuric Acid: Severe irritation, burns, cornea damage, and blindness.

Lead Compounds: May cause eye irritation.

Ingestion EXPOSURE IS NOT EXPECTED FOR PRODUCT UNDER NORMAL CONDITIONS OF USE.

Sulfuric Acid: May cause severe irritation of mouth, throat, esophagus and stomach. Lead Compounds: Acute ingestion may cause abdominal pain, nausea, vomiting, diarrhea and severe cramping. This may lead rapidly to systemic toxicity and must be treated by a physician.

SIGNS AND SYMPTONS OF OVEREXPOSURE

Acute Effects EXPOSURE IS NOT EXPECTED FOR PRODUCT UNDER NORMAL CONDITIONS OF USE.

Sulfuric Acid: Severe skin irritation, damage to cornea, upper respiratory irritation.

Lead Compounds: Symptoms of toxicity include headache, fatigue, abdominal pain, loss of

appetite, muscular aches and weakness, sleep disturbances and irritability

Chronic Effects EXPOSURE IS NOT EXPECTED FOR PRODUCT UNDER NORMAL CONDITIONS OF USE.

Sulfuric Acid: Possible erosion of tooth enamel, inflammation of nose, throat & bronchial tubes. Lead Compounds: Anemia; neuropathy, particularly of the motor nerves, with wrist drop; kidney damage; reproductive changes in males and females. Repeated exposure to lead and lead compounds in the workplace may result in nervous system toxicity. Some toxicologists report abnormal conduction velocities in persons with blood lead levels of 50  $\mu$ g/100 ml or higher. Heavy lead exposure may result in central nervous system damage, encephalopathy and damage to the blood-forming (hematopoietic) tissues.

# MEDICAL CONDITIONS AGGRAVATED BY EXPOSURE

Overexposure to sulfuric acid mist may cause lung damage and aggravate pulmonary conditions. Contact of sulfuric acid with skin may aggravate diseases such as eczema and contact dermatitis. Lead and its compounds can aggravate some forms of kidney, liver and neurologic diseases.

### ADDITIONAL HEALTH DATA

All heavy metals, including the hazardous ingredients in this product, are taken into the body primarily by inhalation and ingestion. Most inhalation problems can be avoided by adequate precautions such as ventilation and respiratory protection covered in Section 8. Follow good personal hygiene to avoid inhalation and ingestion: wash hands, face, neck and arms thoroughly before eating, smoking or leaving the work site. Keep contaminated clothing out of non-contaminated areas, or wear cover clothing when in such areas. Restrict the use and presence of food, tobacco and cosmetics to non-contaminated areas. Work clothes and work equipment used in contaminated areas must remain in designated areas and never taken home or laundered with personal non-contaminated clothing. This product is intended for industrial use only and should be isolated from children and their environment.

The 19th Amendment to EC Directive 67/548/EEC classified lead compounds, but not lead in metal form, as possibly toxic to reproduction. Risk phrase 61: May cause harm to the unborn child, applies to lead compounds, especially soluble forms.

**Toxicological Data** 

Constituents Species Test Results

Sulfuric Acid (CAS 7664-93-9)

Acute Oral

LD50 Rat 2140 mg/kg

#### CARCINOGENICITY

Sulfuric Acid: The International Agency for Research on Cancer (IARC) has classified "strong inorganic acid mist containing sulfuric acid" as a Category I carcinogen, a substance that is carcinogenic to humans. This classification does not apply to liquid forms of sulfuric acid or sulfuric acid solutions contained within a battery. Inorganic acid mist (sulfuric acid mist) is not generated under normal use of this product. Misuse of the product, such as overcharging, may result in the generation of sulfuric acid mist.

Lead Compounds: Lead is listed as a Group 2A- carcinogen, likely in animals at extreme doses. Per the guidance found in OSHA 29 CFR 1910.1200 Appendix F, this is approximately equivalent to GHS Category 1A. Proof of carcinogenicity in humans is lacking at present.

IARC Monographs. Overall Evaluation of Carcinogenicity

Lead (CAS 7439-92-1) 2A Probably carcinogenic to humans. Lead oxide (CAS 1309-60-0) 2A Probably carcinogenic to humans. Lead sulfate (CAS 7446-14-2) 2A Probably carcinogenic to humans.

**NTP Report on Carcinogens** 

Lead oxide (CAS 1309-60-0) Reasonably Anticipated to be a Human Carcinogen. Lead sulfate (CAS 7446-14-2) Reasonably Anticipated to be a Human Carcinogen.

OSHA Specifically Regulated Substances (29 CFR 1910.1001-1050)

Not listed.

Reproductive toxicity May damage fertility or the unborn child.

Specific target organ No data available.

toxicity single exposure

Specific target organ

Lead: May cause damage to organs (blood, central nervous system) through prolonged or

toxicity repeated exposure.

repeated exposure

Aspiration hazard Not classified.

#### 12. ECOLOGICAL INFORMATION

**Environmental Fate** Lead is very persistent in soil and sediments. No data on environmental degradation. Mobility of

> metallic lead between ecological compartments is slow. Bioaccumulation of lead occurs in aquatic and terrestrial animals and plants but little bioaccumulation occurs through the food chain. Most

studies include lead compounds and not elemental lead

**Environmental toxicity** Aquatic Toxicity:

Sulfuric Acid 24-hr LC50, freshwater fish (Brachydanio rerio): 82 mg/L

96 hr- LOEC, freshwater fish (Cyprinus carpio): 22 mg/L

Lead 48 hr LC50 (modeled for aquatic invertebrates): <1 mg/L, based on lead bullion

**Additional Information** No known effects on stratospheric ozone depletion

Volatile organic compounds: 0% (by Volume)

Water Endangering Class (WGK): NA

### 13. DISPOSAL CONSIDERATIONS

Material should be recycled if possible. Lead-acid batteries are completely recyclable. Dispose Waste disposal method

waste and residues in accordance with applicable federal, state, and local regulations.

Hazardous waste code D008: Lead

Waste from residues /

Dispose of in accordance with local regulations. Empty containers or packaging may retain some product residues. This material and its container must be disposed of in a safe manner (see: unused products

SDS US

7 of 11

Disposal instructions).

PS-HTR-ST-43-E\_Lead Acid Battery Version #: 05 Issue Date: 04/01/2015 Revision Date: 03/16/2017 Empty containers should be taken to an approved waste handling site for recycling or disposal.

#### 14. TRANSPORT INFORMATION

Note: Transportation requirements do not apply once the battery pack has been installed in a vehicle as part of the vehicle's functional components.

#### **United States DOT:**

DOT rules specified in 49 CFR 173.159 regulate the transport of wet spillable batteries.

49 CFR 173.159 (e) specifies that when transported by highway or rail, electric storage batteries containing electrolyte or corrosive battery fluid are not subject to any other requirements of this subchapter, if all of the following are met:

- (1) No other hazardous materials may be transported in the same vehicle;
- (2) The batteries must be loaded or braced so as to prevent damage and short circuits in transit;
- (3) Any other material loaded in the same vehicle must be blocked, braced, or otherwise secured to prevent contact with or damage to the batteries; and
- (4) The transport vehicle may not carry material shipped by any person other than the shipper of the batteries.

If any of these requirements are not met, the batteries must be shipped as hazardous materials

#### GROUND - US-DOT/CAN-TDG/EU-ADR/APEC-ADR:

Batteries, Wet, Filled with Acid **Proper Shipping name** 

UN2794 **UN** number Hazard classification 8 Packing group N/A Labels Corrosive

#### AIRCRAFT - ICAO-IATA:

**Proper Shipping name** Batteries, Wet, Filled with Acid

Packing group None Hazardous class 8 Label/Placard Required Corrosive **UN Identification** UN2794 **Environmental Hazards** Nο **ERG Code** 8L

Reference IATA packing instructions 870 (IATA DRG Edition 54)

#### VESSEL – IMO-IMDG:

Batteries, Wet, Filled with Acid **Proper Shipping name** 

Packing group N/A Hazardous class 8 Label/Placard Required Corrosive

**UN Identification** UN2794 **Environmental Hazards** No EmS F-A, S-B

Reference IMDG packing instructions P801

### 15. REGULATORY INFORMATION

This product is an article pursuant to 29 CFR 1910.1200 and as such is not subjected to the OSHA Hazard Communication Standard.

#### **TSCA**

### TSCA Section 8b - Inventory Status:

Inventory Status: All chemicals comprising this product are either exempt or listed on the TSCA Inventory.

#### TSCA Section 12b (40 CFR Part 707.60(b))

No notice of export will be required for articles, except PCB articles, unless the Agency so requires in the context of individual section 5, 6, or 7 actions.

SDS US

8 of 11

#### TSCA Section 13 (40 CFR Part 707.20)

No import certification required (EPA 305-B-99-001, June 1999, Introduction to the Chemical Import Requirements of the Toxic Substances Control Act, Section IV.A)

#### OSHA Specifically Regulated Substances (29 CFR 1910.1001-1050)

Lead (CAS 7439-92-1) Reproductive toxicity

Central nervous system

Kidney Blood Acute toxicity

Lead Oxide (CAS 1309-60-0) Reproductive toxicity

Central nervous system

Kidney Blood Acute toxicity Reproductive

Lead Sulfate (CAS 7446-14-2) Reproductive toxicity

Central nervous system

Kidney Blood Acute toxicity

#### **EPA SARA Title III**

#### Section 302 EPCRA Extremely Hazardous Substances (EHS):

Sulfuric acid is a listed "Extremely Hazardous Substance" under EPCRA, with a Threshold Planning Quantity (TPQ) of 1,000 lbs. EPCRA Section 302 notification is required if 500 lbs. or more of sulfuric acid is present at one site (40 CFR 370.10). For more information consult 40 CFR Part 355.

#### Section 304 CERCLA Hazardous Substances:

Reportable Quantity (RQ) for spilled 100% sulfuric acid under CERCLA (Superfund) and EPCRA (Emergency Planning and Community Right to Know Act) is 1,000 lbs. State and local reportable quantities for spilled sulfuric acid may vary.

#### Section 311/312 Hazard Categorization:

EPCRA Section 312 Tier Two reporting is required for non-automotive batteries if sulfuric acid is present in quantities of 500 lbs. or more and/or if lead is present in quantities of 10,000 lbs. or more. For more information consult 40 CFR 370.10 and 40 CFR 370.40

#### **Section 313 EPCRA Toxic Substances:**

40 cfr section 372.38 (b) states: If a toxic chemical is present in an article at a covered facility, a person is not required to consider the quantity of the toxic chemical present in such article when determining whether an applicable threshold has been met under § 372.25, § 372.27, or § 372.28 or determining the amount of release to be reported under § 372.30. This exemption applies whether the person received the article from another person or the person produced the article. However, this exemption applies only to the quantity of the toxic chemical present in the article.

# **Supplier Notification:**

This product contains toxic chemicals that may be reportable under EPCRA Section 313 Toxic Chemical Release Inventory (Form R) requirements. For a manufacturing facility under SIC codes 20 through 39, the following information is provided to enable you to complete the required reports:

# RCRA

Spent Lead Acid Batteries are subject to streamlined handling requirements when managed in compliance with 40 CFR section 266.80 or 40 CFR part 273. Waste sulfuric acid is a characteristic hazardous waste; EPA hazardous waste number D002 (corrosivity) and D008 (lead).

#### Other federal regulations

# Clean Air Act (CAA) Section 112 Hazardous Air Pollutants (HAPs) List

Lead ( CAS 7439-92-1) Lead Oxide (CAS 1309-60-0) Lead Sulfate (CAS 7446-14-2)

### Clean Air Act (CAA) Section 112(r) Accidental Release Prevention (40 CFR 68.130)

Lead Sulfate (CAS 7446-14-2)

# Safe Drinking Water Act (SDWA)

Not regulated

Drug Enforcement Administration (DEA). List 2, Essential Chemicals (21 CFR 1310.02(b) and 1310.04(f)(2) and Chemical Code Number

Sulfuric acid (CAS 7664-93-9) 6552

Drug Enforcement Administration (DEA). List 1 & 2 Exempt Chemical Mixtures (21 CFR 1310.12(c))

Sulfuric acid (CAS 7664-93-9) 20 % WV

**DEA Exempt Chemical Mixtures Code Number** 

Sulfuric acid (CAS 7664-93-9 6552

**US State Regulations** 

US. Massachusetts RTK - Substance List

Lead ( CAS 7439-92-1) Lead Oxide (CAS 1309-60-0) Lead Sulfate (CAS 7446-14-2)

US New Jersey Worker and Community Right-to-know Act

Lead ( CAS 7439-92-1) Lead Oxide (CAS 1309-60-0) Lead Sulfate (CAS 7446-14-2) Sulfuric acid (CAS 7664-93-9)

US Pennsylvania Worker and Community Right-to-know Law

Lead ( CAS 7439-92-1) Sulfuric acid (CAS 7664-93-9)

**US Rhode Island RTK** 

Lead ( CAS 7439-92-1) Lead Oxide (CAS 1309-60-0) Lead Sulfate (CAS 7446-14-2) Sulfuric acid (CAS 7664-93-9)

#### **US. California Proposition 65**

WARNING: This product contains chemicals known to the State of California to cause cancer.

Battery posts, terminals and related accessories contain lead and lead compounds, chemicals known to the state of California to cause cancer and reproductive harm. Wash hands after handling.

\*Battery companies not party to the 1999 consent judgment with Mateel Environmental Justice Foundation should include a Proposition 65 Warning that complies with the current version of Proposition 65.

# US - California Proposition 65 - Carcinogens & Reproductive Toxicity (CRT): Listed substance

Lead ( CAS 7439-92-1) Lead Oxide (CAS 1309-60-0) Lead Sulfate (CAS 7446-14-2) Sulfuric acid (CAS 7664-93-9)

International Inventories

Country(s) or Region Inventory Name On inventory (yes/no)\*

United States & Puerto Rico Toxic Substances Control Act (TSCA) Yes

Inventory

A "No" indicates that one or more components of the product are not listed or exempt from listing on the inventory administered by the governing country(s).

CANADIAN ENVIRONMENTAL PROTECTION ACT: These products are manufactured articles and are exempt from regulation.

**CANADIAN WHMIS CLASSIFICATION:** This product has been classified according to the hazard criteria of the CPR and the MSDS contains all the information required by the CPR.

#### 16. OTHER INFORMATION

**Issue Date:** 04/01/2015

Further information: NFPA Hazard Scale: 0 = Minimal 1 = Slight 2 = Moderate 3=Serious 4 = Severe

<sup>\*</sup> A "Yes" indicates this product complies with the inventory requirements administered by the governing country(s).

# NFPA ratings



# Disclaimer

Johnson Controls Battery Group, Inc. cannot anticipate all conditions under which this information and its product, or the products of other manufacturers in combination with its product, may be used. It is the user's responsibility to ensure safe conditions for handling, storage and disposal of the product, and to assume liability for loss, injury, damage or expense due to improper use. The information in the sheet was written based on the best knowledge and experience currently available.